
MECHATRONIC PLUG AND PLAY SOLUTIONS

COMPACT - DYNAMIC - PRECISE





MECHATRONIC SOLUTIONS

CEDRAT TECHNOLOGIES (CTEC) proposes different types of complete mechatronic solutions:

- · Evaluation and development kits
- Turnkey mechatronic modules

The mechatronic kits can be seen as first plug and play solutions to discover and to practice different aspects of piezo mechatronic for different purposes. For instance, are presented in the following paragraphs:

- The Evaluation Pack EP120S: for low cost access and practice of piezo actuator & driver.
- The Active Control of Vibration ACV educational kit: a set up for educational purpose.
- The Linear Stepping Piezo Actuator LSPA30uXS development kit to experience miniaturised SPA motor with various integration levels combined with its associated Stepping Piezo Controller SPC45.
- Multi-Layer Actuators MLA series.
- Vibration Educational Device

3





Fig. 1 : Evaluation Pack EP120S: APA120S actuator & CAu10 amplifier

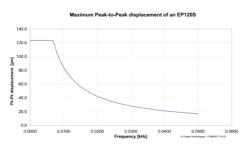


Fig. 2 : Stroke / frequency of the EP120S

1. EVALUATION PACK EP120S

The Evaluation Pack provides with an easy evaluation of CEDRAT TECHNOLOGIES's (CTEC) piezo offer in quasi static conditions. It includes:

- An Amplified Piezoelectric Actuator APA120S
- A linear amplifier CAu10
- Related cables

The APA120S can bear load up to 0.5 kg over 140 µm, in a compact size.

The CAu10 can deliver a voltage up to 150 V and has 2 channels.

Please refer to the datasheet of APA120S actuator and CAu10 amplifier for technical specifications and drawings.

The typical diagram stroke/frequency of the EP120S is presented in Fig. 10.b:

The main features enlightened by the evaluation pack are:

- A high stiffness of the actuator
- A nanometer resolution
- A good repeatability
- · An excellent reliability
- An easy implementation
- A low cost of ownership

2. EDUCATIONAL KIT ACV

A real opportunity for students to discover mechatronics, control and piezoelectricity.

The education kit ACV (Active Control of Vibration) includes:

- A beam equiped with an accelerometre at the tip
- A Compact Amplifier CA45 with an implemented controller to adjust the different parametres
- A magnetic exciter able to move the beam on a large bandwidth
- Related cables

In the actual industry, a growing number of enquiries deals with mechatronics and particularly Active Control of Vibrations. Stabilisation of wafers during lithography process, noise reduction of helicopter blades, elimination of motion blur in optical devices, damping of machine tool vibrations... are few examples of industrial applications.


The kit contains an original and innovative APA®, patented technology from CTEC attached to a mechanical beam. When the beam is excited by the magnetic shaker, the vibrations are measured with an accelerometer. The control is realised with an industrial driver & controller from CTEC using variable PID parameters and output filters. The controller drives the piezo actuator in order to cancel the vibrations of the beam. The result is very visual and impressive!

Developed with CETIM, a centre of excellence in mechanics, SUPMECA and Polytech Annecy-Chambéry, two recognised engineering schools, it fits the curricula of many engineering courses, especially the ones in the forefront of mechanics, mechatronics, control systems and industrial data processing. Control parameters are directly available to students.

Several practical works from 4 to 8 hours developed by teachers are available for download on cedrat-tec.com/products/evaluation-kits/ educational-kit-acv. It is easy and fast to set up. The treated topics are required know how for engineers: system analysis, PID control, signal post treatment, modal analysis...

Similarly to the whole range of products of CTEC, the kit is extremely robust. It is well protected against mishandlings which relieves students and teachers when using the material.

The educational kit received the first price in the University Challenge 2011 organised by Bruel&Kjaer for the project relative to "Study and control of the vibration behaviour of a ski".



5



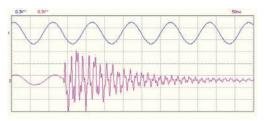


Fig. 4 : Vibration damping with ACV kit





Fig. 5 : Components of the LSPA30uXS developer kit

3. PIEZO MOTOR DEVELOPER KIT

The LSPA30uXS (Linear Stepping Piezo Actuactor) developer kit offers the possibility to discover the potential of the LSPA30uXS, the smallest existing LSPA, in stepping mode. The developer kit is a plug and play solution. It allows to learn quickly how to use the LSPA motor.

With the included small driver Stepping Piezo Controller SPC45 and a high resolution magnetic sensor, the developer kit is a fully closed-loop

The LSPA30uXS developer kit is made of the following items (Fig. 5):

- LSPA30uXS on platform: LSPA30uXS mounted on 30×25 mm platform and coupled with a 2 μm resolution position sensor
- SPC45 driver
- SPC45 power supply
- Cables
- USB cable for GUI control on PC

LSPA30uXS performances when coupled with SPC45 are presented in Table a. The LSPA3OuXS motor can be extracted from the holding platform and integrated directly onto the user's test bench.

4. MULTI-LAYER ACTUATORS MLA SERIES

The Multi Layer Actuators MLA are non pre-stressed low voltage piezo ceramics. As a consequence, they are not suited to high level dynamic operations.

- Strain Gauges SG can be added on MLA upon request.
- Wired connections are secured through a tube shrink.
- MLA can be driven by CEDRAT TECHNOLOGIES (CTEC) linear amplifiers.

Expertise of on MLA results from several space evaluation programs performed for CNES and ESA on different types of MLA.

PARAMETER	UNIT	LSPA30UXS				
> Stepping mode						
Travel range	mm	3.4				
Nominal Speed (a.1) (a.2)	mm/s	20				
Typical step size (a.1) (a.2)	μm	5 30				
Stiffness	N/µm	0.09				
> Forces						
Holding force without consumption	Ν	0.8				
Nominal driving force (a.1) (a.2)	Ν	0.2				
> Driver						
Nominal driver		SPC45				
Table a : Characteristics of piezo motor developper kit coupled with SPC45						

PARAMETER UNIT 2×5×10 Nominal stroke μm Blocked force Ν 400 Stiffness N/µm 40 Resolution (I.1) nm Free - Free resonance frequency Hz 1 Thermomechanical behaviour µm/K Voltage range V Capacitance μF 0.22 Height 2.0 mm Width (incl. Wedges, wires) mm 0.8 Mass (excl. Wires) Available options (

Table b: Characteristics of MLA series



7

Fig. 6 : MLA 5×5×20

	5×5×10	5×5×20	10×10×20	14×14×20
1	.0		20	
	1:	100	4 700	9 300
	110	55	235	465
0.	56		1.1	
30 000			000	120 000
1	.0		2.0	
		-20150		
	0.55	1.2	4.4	8.7
	5	.0	10.0	14.0
	9.0		16.0	20.0
	1.9	3.8	15.0	30.0
		SG VAC		

CEDRAT TECHNOLOGIES (CTEC) offers off-the-shelf mechatronics products including piezoelectric & magnetic actuators, motors, mechanisms, transducers and sensors with corresponding drivers & controllers. These mechatronics products are used for scientific and industrial applications requiring fonctions such as: micro and nano positioning, generation of vibrations, microscanning, fast & precise motion control, active control of vibrations, and energy harvesting

Most of the products are available in OEM versions for low cost and high volume industrial applications. CTEC also offers services including, design, R&D under contract and training

You can request our e-catalogue on cedrat-technologies.com/miscellanous/catalogue

CTEC is a SME located in Meylan, Inovallée, the French Innovation Valley near Grenoble. CTEC is recognised as a highly innovative company and has received several awards

CEDRAT TECHNOLOGIES

59 Chemin du Vieux Chêne - Inovallée 38246 Meylan Cedex

+33 (0)4 56 58 04 00 www.cedrat-technologies.com

